


# 3

# Contactors

EKS127 Series
Terminal bolts
Catalogue B100.en









### **EKS 127** Terminal bolts for low voltage applications

Single terminal bolts from Schaltbau are easily incorporated in assemblies of switchgear and control panels for the purpose of electrical termination. They are designed for amperages and voltages applicable to electrical equipment used on rolling stock or material handling vehicles.

The EKS127 Series terminal bolts can be used as individual terminals or mounted onto a rail to form a terminal block, where connections are made by cable lugs, terminal tags, or bus bar. They are also suitable as insulated mounting support for switching elements or in other electrical components.

### **Applications**

- Mounting and distribution panels
- Terminal blocks
- Keylock switches
- Emergency disconnect switches

### **Features**

- 4 different sizes available
- Rugged Design
- Fastened with 2 M4 screws or mounting on rail
- Base of terminal bolt flame retardant to UL 94 V-0

### Specifications EKS127 a /N, EKS127 b /N, EKS127 c /N, EKS127 d /N



**S135 Series emergency disconnect switch:** Two terminal bolts are used for electrical connection as well as mechanical connection between switching mechanism and cam-operated switching element.

Specifications	
Materials Base Terminal bolt	Polyamide, fibre glass reinforced Steel, zinc-plated
Temperature range	-20°C +70°C
Max. temperature of bolt	120°C
Rated insulation voltage U <sub>i</sub> to IEC 60947-1  • when fastened with 2 M4 screws  • when mounted on rail	OV3 / PD3: 800 V OV3 / PD2: 1,000 V OV3 / PD3: 630 V OV3 / PD2: 1,000 V
Conventional thermal current I <sub>th</sub> • EKS127 a /N  • EKS127 b /N  • EKS127 c /N  • EKS127 d /N	200 A 300 A 300 A 500 A
Mounting • Single terminal bolt, max. torque • Several bolts in series on rail	with 2 M4 screws 1.5 Nm with split ring
Other bolt sizes, max. torque	M 8 15 Nm M 10 25 Nm M 12 30 Nm
	§ SCHALTBAU



### Ordering code Terminal bolts, split rings, spacer sleeves

• Terminal bolt EKS127 a /N, EKS127 b /N, EKS127 c /N, EKS127 d /N

Ordering code	Bolt	Length	Weight
EKS127 a /N	M 8	20	24 g
EKS127 b /N	M 10	20	31 g
EKS127 c /N	M 10	30	37 g
EKS127 d /N	M 12	45	60 g

• Rail mounting: Split ring for single terminal bolt

Ordering code	for use with Series
HR-abc	EKS127 a /N, EKS127 b /N, EKS127 c /N
HR-d	EKS127 d /N

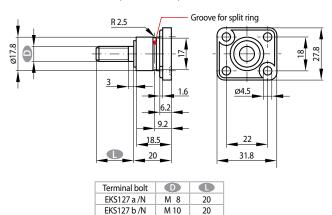
• Rail mounting: Spacer sleeve

Ordering code	for use with Series
DB-abc	EKS127 a /N, EKS127 b /N, EKS127 c /N
DB-d	EKS127 d /N

### **Dimension diagram** Single terminal bolt, Accessories

Terminal bolt EKS127 a /N, EKS127 b /N, EKS127 c /N

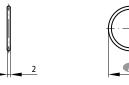
EKS127 c /N



M 10

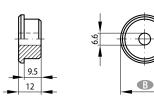
30

• Split ring HR-abc, HR-d



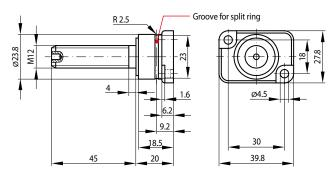
Split ring	A
HRC-abc	16
HRC-d	22

Spacer sleeve DB-abc, DB-d

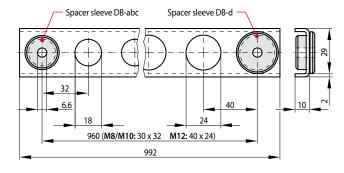


Spacer sleeve	B
DB-abc	Ø22
DB-d	Ø28

Terminal bolt EKS127 d /N



• Rail mounting (Example)



Cable lugs Please observe that the cable lugs must be mounted plane on top of each other.

**Bolt size:** Please observe the max. torque for the different bolt sizes as detailed in 'Specifications'.

Single terminal bolt: The bolts are fastened with 2 M4 screws. Please observe max. torque: 1.5 Nm.

**Rail mounting:** The bolt is put through the hole in the rail and its base fixed to the rail by means of a split ring.

Mounting of rail is done with the help of spacer sleeves DB-abc or DB-d.

Note: Rails as shown in the diagram are no product of Schaltbau GmbH and must be ordered from commercial suppliers.

## Schaltbau GmbH

For detailed information on our products and services visit our website – or give us a call!

Schaltbau GmbH Hollerithstrasse 5 81829 Munich Germany



Phone +49 89 9 30 05-0 Fax +49 89 9 30 05-350 Internet www.schaltbau-gmbh.com e-Mail contact@schaltbau.de with compliments:









Schaltbau GmbH manufactures in compliance with RoHS. The production facilities of Schaltbau GmbH have been IRIS certified since 2008.

Certified to DIN EN ISO 14001 since 2002. For the most recent certificate visit our website. Certified to
DIN EN ISO 9001
since 1994. For the most
recent certificate visit
our website.

# Electrical Components and Systems for Railway Engineering and Industrial Applications

Railway Engineering and Industrial Applications			
Connectors	<ul> <li>Connectors manufactured to industry standards</li> <li>Connectors to suit the special requirements of communications engineering (MIL connectors)</li> <li>Charging connectors for battery-powered machines and systems</li> <li>Connectors for railway engineering, including UIC connectors</li> </ul>		
Snap-action switches	<ul> <li>Special connectors to suit customer requirements</li> <li>Snap-action switches with positive opening operation</li> <li>Snap-action switches with self-cleaning contacts</li> <li>Enabling switches</li> <li>Special switches to suit customer requirements</li> </ul>		
Contactors	<ul> <li>Single and multi-pole DC contactors</li> <li>High-voltage AC/DC contactors</li> <li>Contactors for battery powered vehicles and power supplies</li> <li>Contactors for railway applications</li> <li>Terminal bolts and fuse holders</li> <li>DC emergency disconnect switches</li> <li>Special contactors to suit customer requirements</li> </ul>		
Electrics for rolling stock	<ul><li>Equipment for driver's cab</li><li>Equipment for passenger use</li><li>High-voltage switchgear</li></ul>		

High-voltage heaters
High-voltage roof equipment
Equipment for electric brakes

to customer requirements

Design and engineering of train electrics